
Release Date: 09-05-2023 09:43:03 AM



الفركه كوري به النوي المربي المربي المربي وزارة النقل الإدارة العامة لنظم وتكنولوجيا المعلومات مرك (المعلومات

## Statistics of goods movement incoming in tons from(2023-04-01 to 2023-04-30)

		Turns of	Hodeid	lah port	Salif	port	Moch	a port	Rasis	sa port	Т	otal
No.	Type of goods	Type of material	No. of ships	Quantity of goods								
1	Concrete	Incoming	5	51,958	0	0	0	0	0	0	5	51,958
2	Petroleum	Incoming	5	95,229	0	0	0	0	0	0	5	95,229
3	Legumes	Incoming	1	6,028	0	0	0	0	0	0	1	6,028
4	Containers	Incoming	4	37,481	0	0	0	0	0	0	4	37,481
5	Iron	Incoming	2	42,222	0	0	0	0	0	0	2	42,222
6	Wood	Incoming	1	6	0	0	0	0	0	0	1	6
7	Flour	Incoming	2	25,702	0	0	0	0	0	0	2	25,702
8	Diesel	Incoming	2	32,187	0	0	0	0	1	29,990	3	62,177
9	Corn	Incoming	1	30,353	1	26,850	0	0	0	0	2	57,203
10	Forklift	Incoming	1	5	0	0	0	0	0	0	1	5
11	Sugar	Incoming	1	26,578	3	33,227	0	0	0	0	4	59,805
12	Gas	Incoming	3	29,481	0	0	0	0	0	0	3	29,481
13	Wheat	Incoming	4	144,094	2	82,440	0	0	0	0	6	226,534
14	Clinker	Incoming	0	0	2	90,700	0	0	0	0	2	90,700

Release Date: 09-05-2023 09:43:04 AM



الفِحُمُ الْهُوَ الْهِيَّاتِ مِنْ الْهِيَّاتِ مِنْ الْهِيَّاتِ مِنْ الْهِيَّاتِ مِنْ الْهِيَّالِ الْهِيَّالِ ال الإدارة العامة لنظم وتكنولوجيا المعلومات مركز المعلومات

#### Statistics of goods movement incoming in tons from (2023-04-01 to 2023-04-30)

	Type of goods	Type of material	Hodeidah port		Salif port		Mocha port		Rasissa port		Total	
No.			No. of ships	Quantity of goods	No. of ships	Quantity of goods	No. of ships	Quantity of goods	No. of ships	Quantity of goods	No. of ships	Quantity of goods
15	Black oil	Incoming	1	9,005	0	0	0	0	0	0	1	9,005
16	Pasta	Incoming	1	101	0	0	0	0	0	0	1	101
17	Starch	Incoming	0	820	0	0	0	0	0	0	0	820
	Total			531,250	8	233,217	0	0	1	29,990	43	794,457

#### **Notice:**

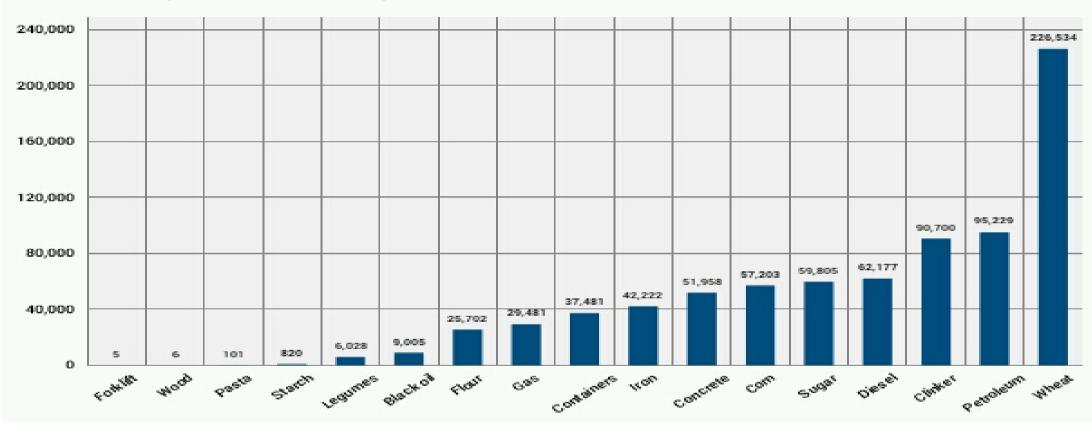
If zero exists in the number of ships and it was quantity of goods it's not equal to zero, This means that the type of goods is merged with another type of goods e.g. corn + soya

Release Date: 09-05-2023 09:44:11 AM



الفَحَ هُورِيَّ مِن الْبَمِيَّيِّ مِن وزارة النقل الإدارة العامة لنظم وتكنولوجيا المعلومات مركز المعلومات

#### Statistics of goods movement incoming in tons in all ports of the Red Sea Corporation from (2023-04-01 to 2023-04-30)



Total of ships = 43

Total of goods = 794,457 Tons



المُحَمَّ هُورُرِيِّ مَن الْحِمَّيِّ مِن الْحَمَّ فَوَرَرِيِّ مِن الْحَمَّلِ وَزَارَةُ الْمُفْلِ الْمُعلومات مركبز المعلومات مركبز المعلومات

Statistics on the movement of goods received by tons of the Yemeni Red Sea Ports Corporation (Port of Hodeidah) for the year 2022

No.	Type of goods	January	February	March	April	May	June	July	August	September	October	November	December	Total
1	Rice	6,807	24,890	10,276	0	0	0	0	0	0	0	0	0	41,973
2	flour	70,664	33,996	10,272	25,702	0	0	0	0	0	0	0	0	140,634
3	Diesel	87,514	78,396	41,522	32,187	0	0	0	0	0	0	0	0	239,619
4	Corn	29,100	61,729	33,406	30,353	0	0	0	0	0	0	0	0	154,588
5	Soya	0	0	27,710	0	0	0	0	0	0	0	0	0	27,710
6	Empty	0	0	0	0	0	0	0	0	0	0	0	0	-
7	Wheat	143,260	112,572	84,405	144,094	0	0	0	0	0	0	0	0	484,331
8	Black oil	29,999	19,050	8,999	9,005	0	0	0	0	0	0	0	0	67,053
9	Gas	9,303	9,277	9,162	29,481	0	0	0	0	0	0	0	0	57,223
10	Petroleum	108,683	77,886	104,538	95,229	0	0	0	0	0	0	0	0	386,336
11	Sugar	0	23,032	23,469	26,578	0	0	0	0	0	0	0	0	73,079
12	General	0	0	0	0	0	0	0	0	0	0	0	0	-
13	Legumes	7,027	0	0	6,028	0	0	0	0	0	0	0	0	13,055
14	milk	0	0	0	0	0	0	0	0	0	0	0	0	-
15	oil	0	3,968	19,151	0	0	0	0	0	0	0	0	0	23,119
16	Container goods	0	17,202	12,005	37,481	0	0	0	0	0	0	0	0	66,688
17	Pasta	0	0	0	101	0	0	0	0	0	0	0	0	101
18	Starch	602	0	0	820	0	0	0	0	0	0	0	0	1,422
19	Food Supplements	0	2	0	0	0	0	0	0	0	0	0	0	2
20	Concrete	0	0	24,855	51,958	0	0	0	0	0	0	0	0	76,813
21	Jet	0	0	4,377	0	0	0	0	0	0	0	0	0	4,377
22	Iron	0	0	103,717	42,222	0	0	0	0	0	0	0	0	145,939
23	Forklift	0	0	0	5	0	0	0	0	0	0	0	0	5
24	Wood	0	0	25,354	6	0	0	0	0	0	0	0	0	25,360
	Total goods (tons)	492,959	462,000	543,218	531,250	0	0	0	0	0	0	0	0	2,029,427
1	Total ships (number)	23	22	32	34	0	0	0	0	0	0	0	0	111
Tot	al containers (number)	0												0



المُحَمَّ هُوَرُوتِ مَن الْمُعِنَّتِ مَن وزارة النقل الإدارة العامة لنظم وتكنولوجيا المعلومات مركز المعلومات

#### Statistics on the movement of goods received by the Yemeni Red Sea Ports Corporation (Port of Al-Salif) for the year 2023

No.	Type of goods	January	February	March	April	Mav	June	July	August	September	October	November	December	Total
1	Rice	0	0	0	0	0	0	0	0	0	0	0	0	-
2	flour	0	0	0	0	0	0	0	0	0	0	0	0	-
3	Diesel	0	29,967	0	0	0	0	0	0	0	0	0	0	-
4	Corn	22,910	10,392	0	26,850	0	0	0	0	0	0	0	0	60,152
5	Soya	18,000	0	0	0	0	0	0	0	0	0	0	0	18,000
6	Empty	0	0	0	0	0	0	0	0	0	0	0	0	-
7	Wheat	50,246	75,358	125,492	82,440	0	0	0	0	0	0	0	0	333,536
8	Black oil	0	0	0	0	0	0	0	0	0	0	0	0	-
9	Gas	0	0	0	0	0	0	0	0	0	0	0	0	-
10	Petroleum	0	0	0	0	0	0	0	0	0	0	0	0	-
11	Sugar	0	62,200	52,500	33,227	0	0	0	0	0	0	0	0	147,927
12	General	0	0	0	0	0	0	0	0	0	0	0	0	-
13	Pasta	0	0	0	0	0	0	0	0	0	0	0	0	-
14	Legumes	0	0	0	0	0	0	0	0	0	0	0	0	-
15	milk	0	0	0	0	0	0	0	0	0	0	0	0	-
16	oil	0	0	0	0	0	0	0	0	0	0	0	0	-
17	Container goods	0	0	0	0	0	0	0	0	0	0	0	0	-
18	Iron	0	27,175	0	0	0	0	0	0	0	0	0	0	27,175
19	Beans	0	491	0	0	0	0	0	0	0	0	0	0	491
20	Clinker	0	40,900	83,600	90,700	0	0	0	0	0	0	0	0	215,200
21	<b>Food Supplements</b>	0	0	0	0	0	0	0	0	0	0	0	0	-
T	otal goods (tons)	91,156	246,483	261,592	233,217	0	0	0	0	0	0	0	0	802,481
To	tal ships (number)	3	9	6	8	0	0	0	0	0	0	0	0	26
otal	containers (number	0	0	0	0	0	0	0	0	0	0	0	0	0




المُحَمَّوُرُوكِ مِن الْمِمَّيِ الْمِمَّيِ مَن الْمِمَّيِ الْمُحَلِّ وَزَارَةُ الْمُعْلَمُ الْمُعْلِمِ اللْمِعْلِمِ اللْمِعْلِمِ الْمُعْلِمِ اللْمِعْلِمِ الْمُعْلِمِ اللْمِعْلِمِ الْمُعْلِمِ الْمِعْلِمِ الْمُعْلِمِ الْمُعْلِمِ اللْمُعْلِمِ الْمُعْلِمِ الْمِعْلِمِ الْمِ

#### Statistics on the movement of goods received by the Yemeni Red Sea Ports Corporation (Port of Al-Salif) for the year 2023

No.	Type of goods	January	February	March	April	May	June	July	August	September	October	November	December	Total
1	Rice	0	0	0	0	0	0	0	0	0	0	0	0	-
2	flour	0	0	0	0	0	0	0	0	0	0	0	0	-
3	Diesel	0	29,998	28,480	29,990	0	0	0	0	0	0	0	0	88,468
4	Corn	0	0	0	0	0	0	0	0	0	0	0	0	-
5	Soya	0	0	0	0	0	0	0	0	0	0	0	0	-
6	Empty	0	0	0	0	0	0	0	0	0	0	0	0	-
7	Wheat	0	0	0	0	0	0	0	0	0	0	0	0	•
8	Black oil	0	0	0	0	0	0	0	0	0	0	0	0	•
9	Gas	0	0	0	0	0	0	0	0	0	0	0	0	•
10	Petroleum	0	0	0	0	0	0	0	0	0	0	0	0	•
11	Sugar	0	0	0	0	0	0	0	0	0	0	0	0	•
12	General	0	0	0	0	0	0	0	0	0	0	0	0	•
13	Pasta	0	0	0	0	0	0	0	0	0	0	0	0	•
14	Legumes	0	0	0	0	0	0	0	0	0	0	0	0	•
15	milk	0	0	0	0	0	0	0	0	0	0	0	0	•
16	oil	0	0	0	0	0	0	0	0	0	0	0	0	•
17	Container goods	0	0	0	0	0	0	0	0	0	0	0	0	•
18	Iron	0	0	0	0	0	0	0	0	0	0	0	0	•
19	Beans	0	0	0	0	0	0	0	0	0	0	0	0	•
20	Clinker	0	0	0	0	0	0	0	0	0	0	0	0	•
21	<b>Food Supplements</b>	0	0	0	0	0	0	0	0	0	0	0	0	•
To	otal goods (tons)	0	29,998	28,480	29,990	0	0	0	0	0	0	0	0	88,468
Tot	tal ships (number)	0	1	1	1	0	0	0	0	0	0	0	0	3
otal	containers (number	0	0	0	0	0	0	0	0	0	0	0	0	0

Release Date: 08-05-2023 11:32:43 AM



الشح هوركي تن النيفيي تن المنطق وزارة المنطل وزارة المنطل المنطق وتكنولوجيا المعلومات

مركسز المعلومسات

#### Statistics of goods movement outcoming in tons from (2023-04-01 to 2023-04-30)

	Type of goods	Type of material	Hodeidah port		Salif port		Mocha port		Rasissa port		Total	
No.			No. of ships	Quantity of goods	No. of ships	Quantity of goods	No. of ships	Quantity of goods	No. of ships	Quantity of goods	No. of ships	Quantity of goods
1	Bran	Outgoing	1	5,000	0	0	0	0	0	0	1	5,000
Total			1	5,000	0	0	0	0	0	0	1	5,000

#### **Notice:**

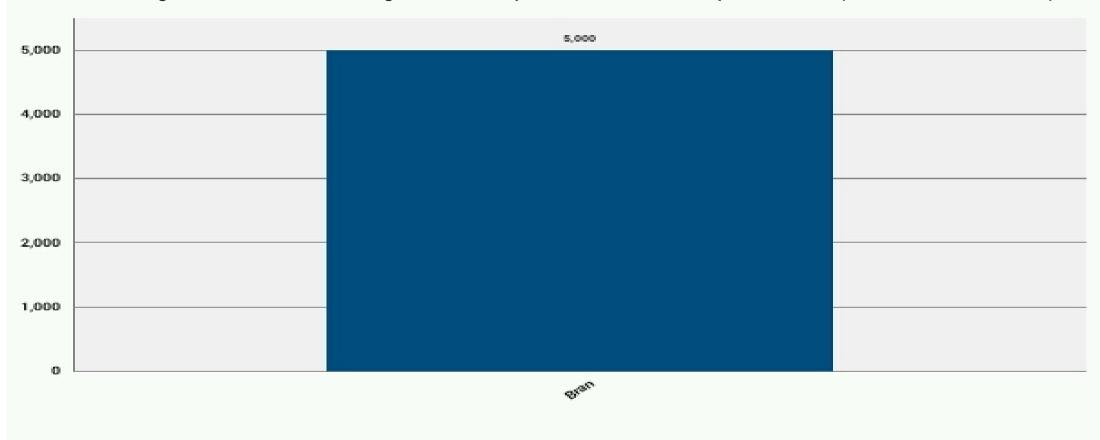
If zero exists in the number of ships and it was quantity of goods it's not equal to zero, This means that the type of goods is merged with another type of goods e.g. corn + soya

Release Date: 08-05-2023 11:36:46 AM



(المحم الفوريين من المنطق وزارة المنطل المنطق وتكنولوجيا المعلومات مركز المعلومات

#### Statistics of goods movement outcoming in tons in all ports of the Red Sea Corporation from (2023-04-01 to 2023-04-30)



Total of ships = 1

Total of goods = 5,000 Tons



( فَهُمُ هُورِ كَيْنَ مِنْ الْمُعِينَ مِنَ الْمُعِينَ مِنَ وَذَارِةُ الْمُفْلِ الْمُعْلِمِ اللَّهِ الْمُعْلِمِ اللَّهِ الْمُعْلِمِ اللَّهِ الْمُعْلِمِ اللَّهِ الْمُعْلِمِ اللَّهِ الْمُعْلِمِ اللَّهِ اللَّهُ اللَّهُ اللَّهِ اللَّلَّا اللَّهِ اللَّهِ اللَّهِ اللَّهِ اللَّهِ اللَّهِ اللَّهِ اللَّهِ الللَّهِ اللَّهِ اللَّهِ اللَّهِ الللَّالِي اللَّهِ اللَّهِ اللَّهِ اللَّهِ اللَّهِ اللَّهِ اللَّهِ الللَّهِ الللَّهِ الللَّ

Statistics on the movement of goods issued by tons to the Yemeni Red Sea Ports Corporation (Port of Hodeidah) for the year 2022

No.	Type of goods	January	February	March	April	May	June	July	August	September	October	November	December	Total
1	Bran	0	0	0	5,000	0	0	0	0	0	0	0		5,000
2	Damaged food	0	0	0	0	0	0	0	0	0	0	0		-
	Total goods (tons)	0	0	0	5,000	0	0	0	0	0	0	0		5,000
	Total ships (number)	0	0	0	1	0	0	0	0	0	0	0		1